# Toward FATS and Beyond: The Case of Thailand

Tattawasart, Ornicha
Bank of Thailand, Data Management Department
Bangkok 10200, Thailand
E-mail: ornichat@bot.or.th

#### **Abstract**

Inward FDI has long been acting as a major stimulating factor behind the expansion of Thailand's manufacturing and exporting sectors. To maximize the benefit of inward FDI and accordingly form effective investment promotion measures, policy makers need to have an in-depth understanding of the activities of multinational enterprises, their affiliates, as well as the backward linkages they have created through supply chain networks. Thus, data collection and compilation of Foreign Affiliate Statistics (FATS) is needed. Through inter-agency collaboration, the availability of data was examined and some of the generally recommended FATS variables could be identified. Moreover, this paper also explores beyond these variables and further identifies related linkages into the area of financial indicators.

Keywords: Foreign Affiliate Statistics, Inward FDI, FATS, Activities of Multinational Enterprises, OECD, Eurostat

#### 1. Introduction

As a national compiler for some of the key economic statistics, the Bank of Thailand (BOT) has collected data and compiled a wide range of economic indicators to support macroeconomic analysis as well as monetary policy formulation. As globalization evolved, adequacy of these indicators would need to be reassessed to keep up with the changing environment and ensure that necessary indicators are compiled and made available to analysts and policymakers.

Foreign direct investment (FDI) is considered to be a key element in accelerating the globalization process but only general information and indicators on FDI are provided. Data on transactions and positions between direct investors and their affiliates could not adequately reflect in-depth information on the activities of these multinational enterprises and the linkages they have created through supply chain networks. Foreign Affiliate Statistics (FATS) are thus initiated to fill up the missing link.

FATS have never before been compiled in Thailand, partly due to the wide scope of this statistics and Thailand's decentralized statistical system. Considering the role of FDI in this country, inward FDI has long been one of the major stimulating factors behind the expansion of the manufacturing and exporting sectors. Thus, a comprehensive set of statistics that could meaningfully reveal FDI-related activities such as FATS is called for. The primary content of this paper discusses the concept of FATS, based mainly on OECD Handbook on Economic Globalization (2005) and Eurostat Recommendations Manual on the Production of FATS (2007), and the proposed framework of data sources and methodology for forming inward FATS for Thailand. Furthermore, this paper also explores beyond the generally recommended variables and examines the linkages in the area of financial indicators. The results of the compilation of the target variables and other findings are charted and exhibited in the appendix. Limitations of the methodology are addressed in the final two sections, together with concluding remarks.

#### 2.1 What are FATS?

Foreign Affiliate Statistics (FATS) can be defined as statistics which describe the activities of resident enterprises in a certain economic territory and controlled by enterprises (MNEs) located outside that economic territory. These types of enterprises are known as foreign affiliates. FATS consist of two opposite sides of investment activities; inward and outward. Inward FATS describe the activities of foreign affiliates within the compiling economy and outward FATS describe the activities of the compiling economy's own affiliates abroad.

In the provision of forming FATS, identifying enterprises under foreign control is crucial. To achieve this, the concept of control needs to be clarified. Based on OECD (2005), notion of control indicates "the ability to appoint a majority of administrators empowered to direct an enterprise, to guide its activities and determine its strategy". In most cases where there is a single investor holding a majority (more than 50%) of the shares with voting rights, the economic activities of a certain affiliate can then be easily attributed to one single unit in control. In practice, however, this is not always applicable since there are other special cases of minority shareholders and indirectly controlled enterprises which are more difficult to identify. One recommendation suggested that "in any event, whenever the national authorities are not in the position to prove that the company is under foreign control, the said company should be considered to be controlled by residents of the compiling country" (OECD 2005, §305). Therefore, the concept of a single investor holding a majority of shares or voting power can be used as an initial identification of enterprises under foreign control.

#### 2.2 What do FATS offer?

Data on FATS provide insight information on the economic impact that MNEs investments have on the economy of the affiliates' country of residence. Such impact could be in the forms of job creation, turnover, shares of other economic activities such as investment, trade, value added, technological and managerial skill transfers, etc. In other words, FATS helps depict the ramification of MNEs to the host country – the pros and cons, benefits and risks associated with investors' countries – , which would be of particular interest to analysts and economists of investment promotion agencies, trade negotiation and investment liberalization units, and the like. Macroeconomic analysts, policy makers, or even researchers could also make use of FATS to measure sectoral vulnerability (to external shock in the home country) and spill over effects these foreign affiliates may bring about.

## 3. Data Collection of Inward FATS for Thailand

Undeniably, inward FDI has long played a vital role in stimulating the Thai economy, especially the manufacturing sector. This is not only evidenced by several empirical studies, but also emphasized by the government's effort to attract foreign investors through investment promotion packages. The importance of inward FDI has also been perceived at a regional level. ASEAN member states have collectively formed committees and working groups in charge of strategic planning and statistical enhancement particularly on FDI. FATS are among the statistics/indicators which member states are encouraged to consider working on. Through development of FATS, the impact of inward FDI on the Thai economy –both direct and indirect effects – would be, to some extent, if not all, measurable and explicitly revealed. This kind of information is especially useful for assessing the effectiveness of investment promotion measures, supporting trade and investment negotiation, not to mention uncovering the risks that could potentially be transmitted from ultimate investor countries to the host economy.

# 3.1 Scope of Study

This pilot study focuses on the compilation of inward FATS only. Therefore, related issues concerning outward FATS will be omitted at this point. The scope of the study is determined by the target population and timeframe.

## **Target population**

The universe of the target population for Thailand's inward FATS comprises of foreign affiliates resident in Thailand that are majority owned (i.e. more than 50% of the shares or shareholder's voting power) by foreign enterprises located outside the territory of the kingdom of Thailand.

## **Timeframe**

Data on inward FATS will be captured and combined from different sources, most of which are collected on an annual basis. From the point of view of users, FATS variables generally do not change rapidly over a short period of time and are not meant to serve as short-term indicators. Upon this notion, it would be plausible to initially propose an annual compilation of Thailand's Inward FATS statistics.

# 3.2 Proposed Variables

The criteria used in selecting the series of variables in this paper are based mainly on data availability and the fundamental characteristics commonly required in forming inward FATS. A set of inward FATS variables proposed for the compilation and their definitions<sup>1</sup> can be described as follows:

## **Number of enterprises:**

A count of the number of active enterprises listed in the business register population in line with the conceptual framework under the FATS target population.

#### **Turnover:**

The aggregates invoiced by the observed entity during the reference period which correspond to the market sales of goods or services supplied to third parties, including all other charges and duties invoiced, with the exception of VAT.

## **Personnel costs:**

The total emolument<sup>2</sup> made by an employer to an employee, regardless of his/her employment status (permanent or temporary), as a compensation for the work done by the latter during the reference period. These also include taxes, employee's social security, as well as other social contributions made by the employer.

## **Number of persons employed:**

Number of persons employed consists of everyone who is on the payroll and work in the observed entity, except those who are absent for an indefinite period.

## **Exports and Imports of goods:**

Exports can be defined as the sales of goods by residents to non-residents, and imports are defined as purchases of goods by residents from non-residents.

<sup>&</sup>lt;sup>1</sup> The definitions of these variables were adopted from § 1.3.3 of the Eurostat Recommendations Manual on the Production of Foreign Affiliates Statistics (2007) which is also where the full definitions and details can be found.

<sup>&</sup>lt;sup>2</sup> Due to limitation on data source, personnel costs captured in this pilot study is merely limited to "in cash" emolument.

## 3.3 Data Sources and Methodology

To achieve in obtaining FATS variables, firstly, all of the data sources relating to the subject of interest have to be examined so that available resources are fully incorporated. During this examination, it was realized that some of the components required for the compilation of the inward FATS variables already existed but are scattered across different data compiling institutions. Given the characteristics of Thailand's decentralized statistical system, a high degree of cooperation among involved parties is a key success factor.

Direct reports on financial statements relating to international investment positions (SBC3/1 Form) is the main source for foreign direct investment compilation in Thailand. Any entity located in Thailand as a resident with a non-resident shareholder of 1% or above or holding of 1% or more voting shares of non-resident enterprise abroad are mandated by law to submit this report to the Bank of Thailand within 5 months from the reference year-end date. The collection of FDI is based on the direct investment relationship between resident and non-resident determined by the notion of influence which is reflected in the holding of 10 % or more of the voting shares (according to the BPM6 concept). Although the formation of FATS adopted this FDI framework as a primary data source, the two subjects are defined by very different principles.

The compilation of FATS is grounded on the notion of control which implies the ability to use the majority administrating power in possession to direct an enterprise, define its strategy, and conduct its activities. This way, the economic activities of the affiliates can then be attributed to the controlling investor. In order to appoint the attribution to an appropriate investor, it is usually necessary that the ultimate controlling institutional unit (UCI) is identified. In this paper, since the number of enterprises for the inward FATS is collected through the FDI statistical framework<sup>3</sup>, the UCI is unidentifiable. The use of the concept of majority-owned foreign affiliates is introduced and is therefore adopted as an alternative and a primary identification tool for inward FATS.

FATS enterprises that are identified through the mentioned procedure are then linked to other sources in order to extract the rest of the proposed inward FATS variables. The sources of these variables are described in table 1:

Inward FATS Variables	Data Sources
Turnover	Reports on financial statement of commercial companies registered in Department of Business Development (DBD), Ministry of commerce.
Personnel costs and Number of persons employed	Employment database of the promoting group of foreign investors The Board of Investment of Thailand
Exports and Imports of goods	Export and import declaration from the Thai Customs Department, Ministry of Finance

Table 1: Data sources of the proposed inward FATS variables

The following diagram illustrates the identification and extracting process of the aforementioned variables.

<sup>&</sup>lt;sup>3</sup> The principle of FDI compilation only considers the first foreign parent or immediate foreign ownership with a resident unit. Therefore, data extracted can only capture foreign immediate control not the ultimate.

Diagram 1: The inward FATS variables identification process

#### 3.4 Results of the Data Collection

The year 2007 is used as the reference year of this study on inward FATS for Thailand as it is the year with the most up-to-date list of population of foreign affiliates<sup>4</sup>. Since the UCI cannot be identified in this initial attempt for FATS compilation, the country breakdown of FATS would not be compiled as breakdown by immediate investors would be misleading in the context of FATS usage. The results are instead categorized by industrial sector, illustrating the concentration pattern of each FATS variable. The results are exhibited in forms of charts and tables which are provided in the appendix.

Chart 1 illustrates the proportion that turnover of FATS contributed to each industry and to the overall total. It can be perceived from the chart that the biggest contributors in terms of value are in the manufacturing sector, which is also the largest sector in the economy. Next in line is the wholesale and retail sale sector, though in terms of percentage, the proportion of the total amount within the industry is very small - only 8% (Table 2). If the result is instead viewed in terms of percentage of contribution, it would indicate that foreign-owned enterprises played the most significant role in the mining and quarrying sector as it contributed up to 86% of the industry turnover. However, it does not amount to a large sum compared to the total amount of turnover collected in the system and therefore would have little impact on the country's turnover as a whole. Henceforth, only the overall analysis will be applied to the evaluation of each FATS characteristic.

Chart 2 and 3 demonstrate FATS contribution in terms of employment, covering 2 variables; namely, personnel costs and number of persons employed. For both variables, once again, foreign-owned enterprises clearly played an important role in the manufacturing sector, contributing to the majority of the sector's employment. However, foreign affiliates' proportion in respect of "personnel costs" was noticeably larger than that in respect of "number of persons employed", possibly implying higher average remuneration, and perhaps a less degree of "labor-intensiveness" of foreign affiliates compared to resident firms.

Chart 4 and 5 refer to the activities of foreign affiliates in the area of exports and imports of goods. The charts illustrate the proportion of FATS exports and imports to the total amount of each

<sup>&</sup>lt;sup>4</sup> List of population of foreign affiliates is available only in the year in which the population survey on IIP is conducted.

industry respectively. The attributed contributions turn out to be almost the same for both variables, major contributors being in the manufacturing sector, followed by a fraction of the total sum in the wholesale and retail sale sector.

In conclusion, this set of "pilot variables" suggest that foreign affiliates highly concentrated in the manufacturing sector, contributing to approximately one-third of total employment and generating about two-thirds of total labor income. Most striking, yet not surprising, feature is foreign affiliates' share over total exports and imports. Over 70 percents of the country's total exports and imports was driven by foreign affiliates, the number of which fell only around twelve hundreds or around one-fifths of the total number of firms nationwide. This may suggest high degree of intra-firm trade, raising awareness of the impact on the country's exports and imports should there be any factor triggering investment re-location. Backward linkages seemed to have been created, if any, at limited extent, as reflected by comparably high proportion of imports generated by foreign affiliates. Several other implications could also be drawn once additional FATS variables are compiled and further brought into the scope of analysis (e.g. expenditure on human resource development, R&D, etc.). Last but not least, it should be kept in mind that foreign investment also comes with exposure to foreign control and management decisions which may not always be beneficial to the host country. Policy makers thus need to evaluate and balance the pros and cons of implementing promotion measures attracting these foreign investors more thoroughly. For details of the results in terms of the contribution of foreign affiliates on each industry for all of the variables, please see appendix (table 2-6).

# 4. Further Evaluation beyond the Scope of FATS' Conventional Variables

The importance of foreign direct investment as a stimulating factor to the development of the economy was mentioned and introduced as one of the main reasons which bring about the need for the FATS operation. These investments are regarded as a major vehicle of economic growth in terms of strengthening the firms' capabilities and competitiveness through transfer of technology and spillover, not to mention the amount of capital brought in to enhance the liquidity of the system. However, the idea that these foreign affiliates will continue to be the endless source of funds would be unrealistic and cannot always be the stance. Initially, when a multinational enterprise first locates its affiliate to a certain host country, the inflows of capital are incorporated with it to propel the "infant" business. Afterwards, as the affiliate becomes matured and is able to sustain its growth and earnings, it would rely less on the funding from the parent company and may possibly be searching for domestic funds when needed. Even though it is considered as a stable and reliable long-term source of investment capital which seems to be less vulnerable than other forms of private capital flows, the reversals of fund could also be the case. For example, foreign affiliate may lend money back to the parent company with its domestic borrowings/earnings.

In this part of the paper, financial indicators are brought into consideration and examine in conjunction with conventional FATS variables. Domestic borrowing is thus incorporated into this extended evaluation and explored with respect to the overall loan outstanding and non-performing loans (NPL). Linking the 2 areas of variables would enable analysts to assess the impact of foreign affiliates in the domestic credit market and pressure on its liquidity. The results are presented in chart 6 in the appendix.

Chart 6 illustrates the loan outstanding and NPL amount in comparison between those of inward FATS companies and the total aggregate. The results indicate that there are domestic borrowings accredited to foreign affiliates. Although proportionally the loan outstanding of foreign affiliates to the total loan outstanding is not a large number, quantitatively it contributed to a considerable sum with potential associated risks. As for the NPL, the amount is so small that it is almost unnoticeable in the results presented in the diagram. Further examination on the purpose of these loans is needed in order to determine the potential associated risks.

# 5. Limitations and Improvements

Through initial inter-agency collaboration, a set of "pilot FATS variables" are compiled. A number of limitations are encountered amid this initial stage of establishing FATS, leaving room for future improvements, specifically with respect to variables and classifications. Examples of these are summarized below.

- 1) The primary source used in determining FATS variables is the IIP<sup>5</sup>-CDIS<sup>6</sup> statistical framework, which is primarily designed for classification of FDI by country of immediate investors. Hence, data on ultimate controlling institutional unit (UCI) cannot be identified. Majority ownership concept was adopted instead as an alternative but this identification criterion cannot capture all aspects of foreign ownership due to the absence of minority-owned and indirect controlling units which cannot be identified under this principle. Consequently, it is very likely that the number of FATS companies obtained through this process could be underestimated.
- 2) As mentioned earlier, inward FATS variables are obtained by linking variables across different databases, some of which may not be fully consistent or fully matched. Further fine-tuning process to standardize coding to facilitate cross-database data matching would be required.
- 3) Data on FATS (at least for this pilot study) could be considered as a by-product of other data compilations. Therefore, some variables may not be available in a timely manner. Through continued collaboration with related agencies, the scope, coverage, frequency, and timeliness of the surveys or other channels through which the inputs are obtained could be revisited, taking into account mutual benefits of all agencies involved.
- 4) As a result of unavailability of UCI, it follows that the "true" FATS population is unknown. Not enough information is available to form an appropriate estimation either. Redesigning the survey forms to capture UCI would allow the true FATS population to be identified, plausibly leading to a better representation of foreign affiliates' activities.

## 6. Conclusions and Recommendations

This paper proposed the initiation of FATS compilation in Thailand, and carried out an examination on possibility of compiling inward FATS as a case study. Data sources were reviewed and methodological framework was constructed. The empirical results indicated that foreign-owned enterprises concentrated mostly in the manufacturing sector with respect to all variables, suggesting that the sector is hence highly linked with the globalization stream, and perhaps the most vulnerable to external shock.

Loan variables were added into an extended evaluation of foreign affiliates to uncover the impact of foreign control on liquidity in the host country. The results point out that there are potential debtors owing a considerable amount to domestic commercial banks, but associated risks are yet to be determined. This triggers further investigation with respect to objectives of loans and other aspects in order to achieve a more comprehensive analysis.

Limitations to the compilation of FATS were also elaborated, which helps guiding the direction for future improvements on FATS compilation. Given the decentralized characteristics of Thailand's statistical system, stronger bound and inter-agency collaboration is a key success factor. A more formal arrangements (e.g. in the form of memorandum of understanding between related agencies, or interagency task force) could be established to pave way for successful FATS improvement.

<sup>&</sup>lt;sup>5</sup> International Investment Position: statistics summarizing the country's financial assets and liabilities outstanding amount vis-à-vis nonresident counterparties (one of the external sector statistics which the IMF recommends member countries to compile)

<sup>&</sup>lt;sup>6</sup> Coordinated Direct Investment Survey: the IMF encourages member countries to participate in this survey to allow better consolidation of data at global level. Requested statistics are FDI stock classified by country of immediate investors.

# **Appendix**

Chart 1: Proportion of FATS turnover to the total amount by industry

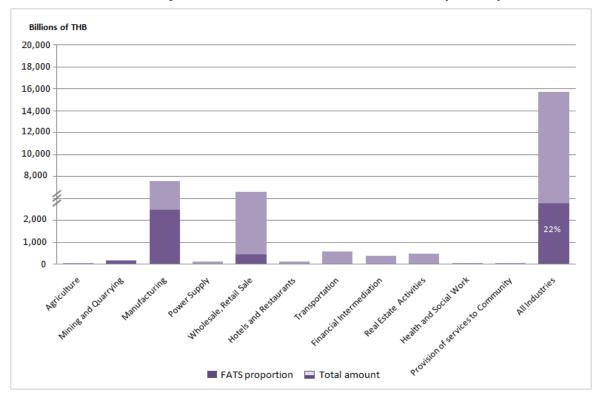


Chart 2: Proportion of FATS personnel costs to the total amount by industry

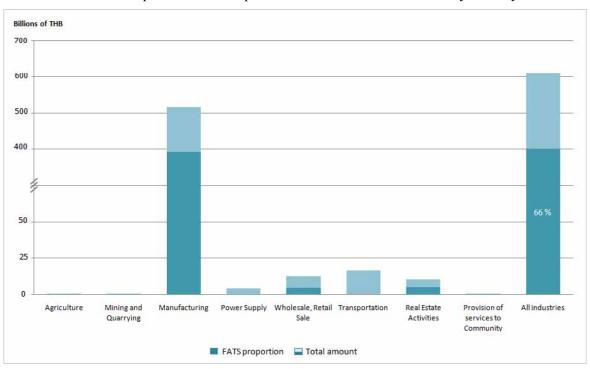


Chart 3: Proportion of FATS number of persons employed to the total amount by industry

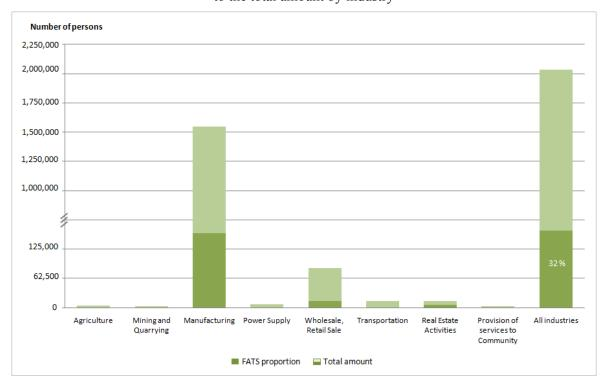


Chart 4: Proportion of FATS exports to the total amount by industry

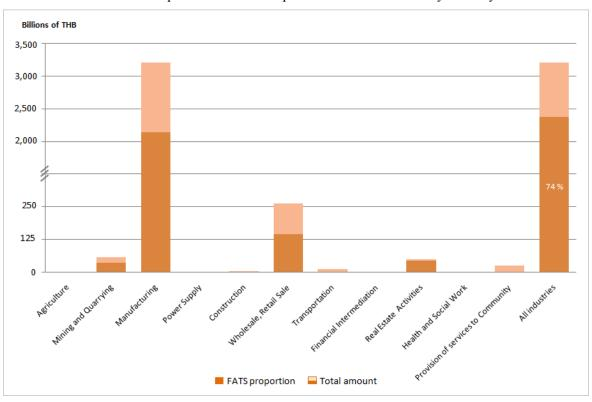


Chart 5: Proportion of FATS imports to the total amount by industry

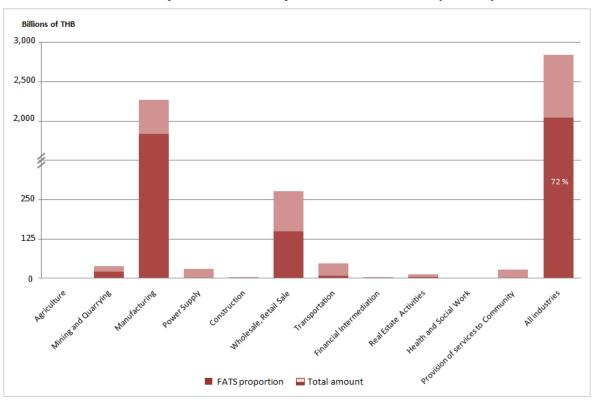


Chart 6: Loan outstanding and NPL of FATS companies in comparison with those of the total amount

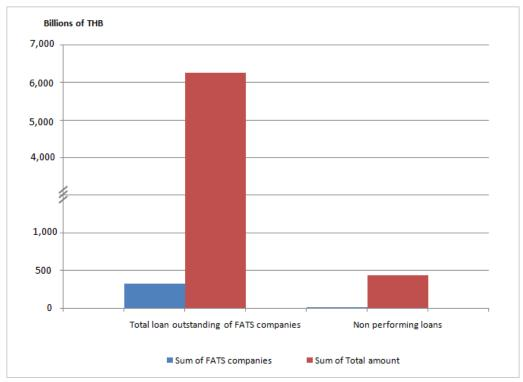


Table 2: Turnover accounted of Foreign Affiliates, by Industry

Industry Sector	Sum of FATS in each industry (millions of THB)	Sum of total amount in each industry (millions of THB)	Percentage (%)
Agriculture, Hunting and Forestry	590	65,064	1
Mining and Quarrying	177,719	206,653	86
Production	2,766,874	7,593,142	36
Electricity, Gas and Water Supply	7,941	118,094	7
Wholesale, Retail Sale and Repair of Motor Vehicles, Motorcycles, Personal and Household goods	451,546	5,391,099	8
Hotels and Restaurants	346	139,566	0
Transport, Storage and Transportation	10,251	600,508	2
Financial Intermediation	39,267	407,243	10
Real Estate Activities, Renting and Business Activities	21,711	503,935	4
Health and Social Work	16	62,744	0
Provision of services to Community, Society and other Private sector	1,145	56,625	2
All industries	3,477,407	15,713,433	22

Table 3: Personnel Costs of Foreign Affiliates, by Industry

Industry Sector	Sum of FATS in each industry (millions of THB)	Sum of total amount in each industry (millions of THB)	Percentage (%)
Agriculture, Hunting and Forestry	65	343	19
Mining and Quarrying	141	438	32
Production	393,588	516,437	76
Electricity, Gas and Water Supply	106	3,318	3
Wholesale, Retail Sale and Repair of Motor Vehicles, Motorcycles, Personal and Household goods	3,547	9,994	35
Transport, Storage and Transportation	84	13,122	1
Real Estate Activities, Renting and Business Actirities	3,853	8,259	47
Provision of services to Community, Society and other Private sector	215	545	40
All industries	401,600	610,874	66

Table 4: Number of Persons Employed of Foreign Affiliates, by Industry

Industry Sector	Sum of FATS in each industry (persons)	Sum of total amount in each industry (persons)	Percentage (%)
Agriculture, Hunting and Forestry	259	3,347	8
Mining and Quarrying	277	2,147	13
Production	638,843	1,545,680	41
Electricity, Gas and Water Supply	316	5,429	6
Wholesale, Retail Sale and Repair of Motor Vehicles, Motorcycles, Personal and Household goods	12,138	74,614	16
Transport, Storage and Transportation	125	11,587	1
Real Estate Activities, Renting and Business Actirities	4,677	11,307	41
Provision of services to Community, Society and other Private sector	387	2,300	17
All industries	657,022	2,034,820	32

Table 5: Exports of Goods and Services of Foreign Affiliates, by Industry

Industry Sector	Sum of FATS in each industry (millions of THB)	Sum of total amount in each industry (millions of THB)	Percentage (%)
Agriculture, Hunting and Forestry	12	634	2
Mining and Quarrying	35,674	58,993	60
Production	2,142,147	2,674,221	80
Electricity, Gas and Water Supply	13	650	2
Construction	1,789	4,270	42
Wholesale, Retail Sale and Repair of Motor Vehicles, Motorcycles, Personal and Household goods	144,933	262,176	55
Transport, Storage and Transportation	1,061	12,208	9
Financial Intermediation	6	386	1_
Real Estate Activities, Renting and Business Actirities	44,718	50,294	89
Health and Social Work	44	48	92
Provision of services to Community, Society and other Private sector	3,004	26,326	11
All industries	2,373,401	3,202,611	74

Table 6: Imports of Goods and Services of Foreign Affiliates, by Industry

Industry Sector	Sum of FATS in each industry (millions of THB)	Sum of total amount in each industry (millions of THB)	Percentage (%)
Agriculture, Hunting and Forestry	36	365	10
Mining and Quarrying	20,947	39,686	53
Production	1,837,015	2,267,893	81
Electricity, Gas and Water Supply	2,650	30,455	9
Construction	856	4,946	17
Wholesale, Retail Sale and Repair of Motor Vehicles, Motorcycles, Personal and Household goods	169,835	317,058	54
Hotels and Restaurants	0.009	145	0
Transport, Storage and Transportation	8,615	47,537	18
Financial Intermediation	1,249	2,882	43
Real Estate Activities, Renting and Business Actirities	4,808	12,158	40
Health and Social Work	705	1,114	63
Provision of services to Community, Society and other Private sector	653	27,807	21
All industries	2,047,370	2,841,056	72

# References

Australian Bureau of Statistics (2004), "Economic Activity of Foreign Owned Business in Australia."

Brimble, P., Brooker Group plc. (2002), "Foreign Direct Investment: Performance and Attraction, The case of Thailand."

European Commission (2007), "Recommendations Manual on the Production of Foreign Affiliate Statistics (FATS)", Eurostat Methodology and working papers

Instituto Nacional de Estacistica (2007), "Foreign Affilates in the services Sector Statistics Inward F.A.T.S. (Foreign Affiliates Statistics)

Marth, M. (2003), "Foreign affiliate trade statistics – Canadian operations abroad, 1999 to 2001", Economic analysis (EA), research paper series, Statistics Canada

Loungani, P. and Razin, A. (2001), "How Beneficial Is Foreign Direct Investment for Developing contries?"

OECD (2005), "OECD Handbook on Economic Globalization Indicators"